

BUILDING PLASTICS PRODUCT GUIDE

ISSUE 5

Look inside – Roofline,
Architraves and Trims, Embossed
Cladding, Shiplap, Composite Claddings,
Window boards, Rainwater, Rooftiles,
Shower Panels and more ...



QUALITY YOU CAN FEEL

As a leading supplier of cutting-edge, intelligently-designed products, Deeplas is at the forefront of design and innovation.

We offer multi-product solutions for every part of the home, as well as a unique colour collection for each system and profile, which means there's a shade to fit even the most demanding installation.

The Deeplas range allows extensive choice and solutions from the world's premier manufacturer. With high resistance to today's climate and lifestyle, you can be sure of a sound investment.

EXTERIOR

An aesthetically pleasing collection of roofline accessories and cladding can enhance any property and add value and style.



INTERIOR

Ceiling and wall panels along with melamine window boards offer innovative interiors with easy fixing solutions.




STYLE

Innovative design and technical excellence combine in cutting-edge products with lasting appeal.



INNOVATIVE

Deeplas only manufactures the highest quality products. Our calcium organic, dense PVC-U extrusions guarantee robust, attractive, long-life performance.



CONTENTS

ROO	FLINE	1
	Fascia Boards	1 1 2 2 2 2 2 2
	Capping Boards	1
	Soffit Boards	2
	Ventilation	2
	Pins and Fixings	2
CLAD	DING	3
	Shiplap Cladding	
	Tongue & Groove Cladding	3
	Embossed Cladding	3
	Coastline Composite Cladding	3
	Twinson Flat 167 Cladding	2
	Twinson Open 83 Cladding	2
INTE	RIOR PRODUCTS	4
	Roomline	_
	Architraves and Skirting	۷
WINI	DOW ACCESSORIES	5
	Window Trims	
	Window Boards	5
	Angles	5
INTE	RNAL PANELS	6
	Shower Panels	6
	Solid WPC Wall Panels	6
	Ceiling and Wall Panels	6
ROO	F TILES	6
	Slateskin	7
	Envirotile	7
RAIN	WATER	7
	Rainwater	7
SUPP	ORT LITERATURE	ē
COLC		



skypod® range

The Skypod pitched lantern roof system enables you to create an eye-catching, contemporary feature that floods the interior of a property with natural light. It brings life and freshness to uninspiring flat-roofed buildings, and makes a stunning alternative to conventional conservatory roofs.

Skypod lantern roofs add height, light and volume to any living space. They are the perfect choice for a wide range of refurbishment, extension or new-build projects – including reception areas, classrooms, orangeries, kitchen-diners and garage conversions.



















^{*} Centre Pane U-Value. Standard U Value is 1.2 centre pane. U-value is applicable to

equinox[®] SOLID TILED ROOF SOLUTIONS



The sustainable choice

The market-leading Equinox warm roof solid tiled solution is now also the sustainable choice. Paired with Envirotile, a precision manufactured recycled polymer tile system with excellent green credentials you have a solution with reduced environmental impact. The lightweight composition and interlocking fixing system means it is quicker and easier to install too.

Improved ventilation

Aluminium rafters in the lightweight roof have been separated from the 18mm OSB timber deck to increase the air gap, providing a clean flow of air through the roof system.

The enhanced ventilation of the system allows the roof to breathe adequately reducing the risk of any condensation.

Energy efficiency

New high performance styrene helps boost overall roof energy efficiency and thermal insulation to keep the room below comfortable enough to use at any time of the year.

Structural strength

Upgraded boarding in the roof system sandwich increases overall strength to allow larger areas without risk of sagging.



SAVE TIME

- ► Quicker & easier installation Easy and quick installation in just 2 days*.
- ▶ Quotes & amends in under an hour

 We aim to get quotes and amends back to you within the hour.
- ► Flexible lead times to suit you

 Tell us when you need it and it will be there. Average delivery time of under 5 days.



SAVE HASSLE

- On-site support for peace of mind
 Our Qualified Engineers can assist with surveys and on-site installation training.
- ► Leading technical support

 A dedicated support network to assist you throughout the process.
- ➤ Roofs delivered on time in full

 Last year over 99% of our roofs were delivered on time in full to our customers.

For more information, please call 0800 988 7307

6

^{*} Watertight on day one. With full internal fit-out projects complete in 4-5 days

equinox®

STYLE & COLOUR OPTIONS




Smart sustainable roofing solutions that protect homes and the planet

ENVIROTILE SLATE

Recycled polymer lightweight roof tile with an interlocking system that makes your job easier.







DARK BROWN

SLATE GREY

ANTHRACITE GREY





CHOICE OF TILES & **COLOURS**

> **MULTI-LAYERED ROOF DESIGN**

FIXED PITCH 15°& 25°

VARIABLE PITCH

FULLY VENTILATED ROOF SYSTEM

Made from a recyclable mix of limestone and polypropylene, composite tiles

10-year guarantee

Equinox roofs are guaranteed for ten years*, so you can give your customers the assurance of a robust, well-designed, precision-made product that's built to last - manufactured by the UK's leading PVC-U specialist.

SlateSkin GRP sheet tiles offer a 25-year product guarantee*. Steel tiles offer a guarantee of 40-years* and composite slate tiles carry BBA certification and a guarantee of 40-years*.

*Provided the tiles and accessories are fitted correctly.

FASCIA COLOURS







CHARTWELL GREEN **GUTTERING COLOURS**



CLAY



ANTHRACITE GREY





STEEL TILES

High-quality steel tiles come as standard, and are made from lightweight steel in a choice of colours.



DARK BROWN

ENVIROTILE



Recycled polymer lightweight roof tile with an

interlocking system that makes your job easier.

















SLATESKIN TILE SHEET

COMPOSITE SLATE TILES

This composite tile sheet is precision-engineered for enhanced performance, available in 6m, 4m or 2m wide sheets.



SLATE GREY

† Pitches under 15° are only possible on Lean-to roofs

For more information, please call 0800 988 7307



FASCIA BOARDS

Designed for low-maintenance and long-life performance

- Available in three styles:
 Square Edge, Ogee and Bullnose to suit different architectural styles
- Strong and robust, and can be fixed directly to rafters
- Manufactured from leadfree calcium organic PVC-U compound – for minimal environmental impact
- Quality assured BBA,
 CSTB accredited and BSI
 Kitemarked product



Square Edge Fascia Board

Square Edge Fascia Board 16mm

Square Edge fascia boards are ideal for new build and renovation projects



Code	Size	Length	Pack qty	Colours available
P1186	150mm x 16mm	5m	2	Deeplas White, Golden Oak, Rosewood, Black Ash, Cream, Anthracite Grey
P1187	175mm x 16mm	5m	2	Deeplas White, Golden Oak, Rosewood, Black Ash, Anthracite Grey, Agate Grey, Chartwell Green [†] , Anthracite Grey Smooth [†] , Slate Grey Smooth [†] , Cream [†] , Irish Oak [†] , White Ash [†] , Moondust Grey [†]
P1188	200mm x 16mm	5m	2	Deeplas White, Golden Oak, Rosewood, Black Ash, Cream, Anthracite Grey, Chartwell Green [†]
P1189	225mm x 16mm	5m	2	Deeplas White, Golden Oak, Rosewood, Black Ash, Anthracite Grey, Cream [†]
P1190	250mm x 16mm	5m	2	Deeplas White, Golden Oak, Rosewood, Black Ash, Agate Grey, Cream, Anthracite Grey, Anthracite Grey Smooth [†] , Irish Oak [†] , Slate Grey Smooth [†] , Chartwell Green [†] , White Ash [†] , Moondust Grey [†]
P1168	300mm x 16mm	5m	1	Deeplas White, Golden Oak, Rosewood, Black Ash, Anthracite Grey, Cream [†]
P1191*	404mm x 16mm	5m	1	Deeplas White, Golden Oak, Rosewood, Black Ash, Cream, Agate Grey, Anthracite grey, Anthracite Grey Smooth [†] , Slate Grey Smooth [†] , Mahogany [†] , Irish Oak [†] , Chartwell Green [†] , White Ash [†] , Moondust Grey [†]

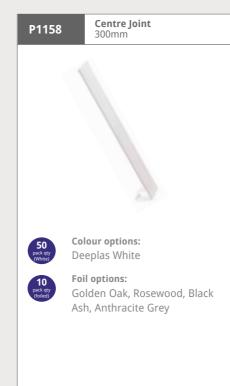
^{*} Please note: This product is double-ended




Square Edge Fascia Board Accessories

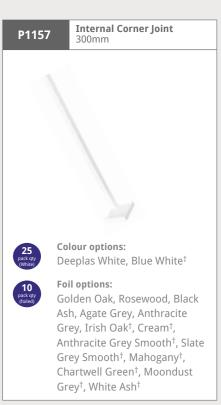


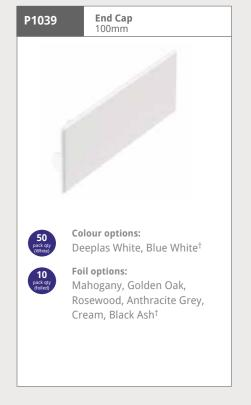










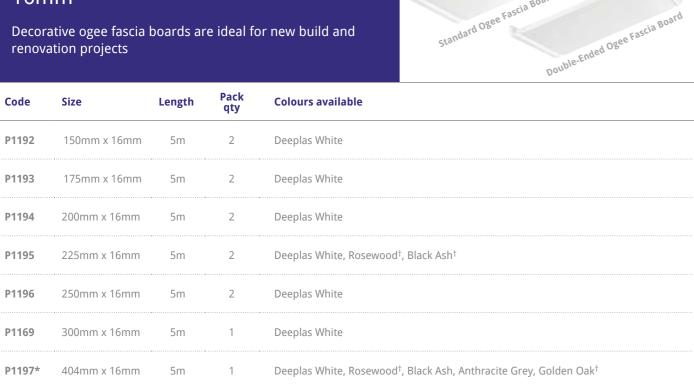


†Please note: This is a made-to-order colour

†Please note: This is a made-to-order colour

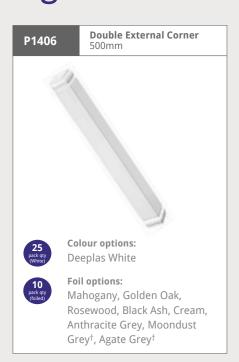
Ogee Fascia Board

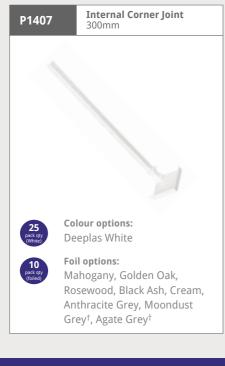
Ogee Fascia Board 16mm Decorative ogee fascia boards are ideal for new build and renovation projects **Pack** Length

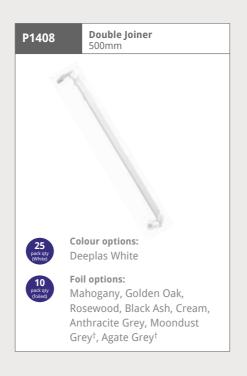


Standard Ogee Fascia Board

Ogee Fascia Board Accessories







Bullnose Fascia Board

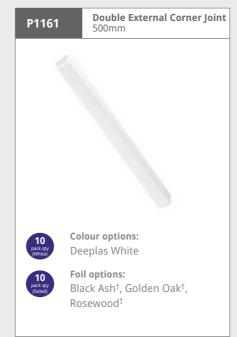
Bullnose Fascia Board 18mm


Curved bullnose fascia boards are ideal for new build and renovation projects

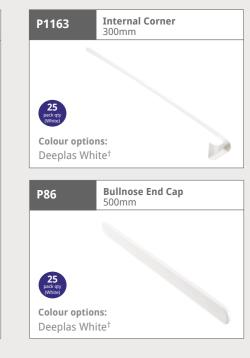


Code	Size	Length	Pack qty	Colours available
P1260	150mm x 18mm	5m	2	Deeplas White, Golden Oak
P1261	175mm x 18mm	5m	2	Deeplas White
P1262	200mm x 18mm	5m	2	Deeplas White, Rosewood [†]
	225mm x 18mm			Deeplas White
	250mm x 18mm			
P1265	404mm x 18mm	5m	1	Deeplas White, Golden Oak [†] , Black Ash [†] , Rosewood [†]

Bullnose Fascia Board Accessories







†Please note: This is a made-to-order colour

†Please note: This is a made-to-order colour

^{*} Please note: This product is double-ended

FASCIA BOARDS

Flat Fascia Board

Flat Fascia Board 16mm

A simpler alternative to standard fascia boards, and ideal for flat roofs and barge boards



Code	Size	Length	gth Pack Colours available qty	
P1101	300mm x 16mm	5m	2	Deeplas White, Black Ash [†] , Rosewood [†] , Anthracite Grey [†]
P1100	400mm x 16mm	5m	1	Deeplas White, Black Ash [†] , Rosewood [†] , Anthracite Grey [†]

CAPPING BOARDS

Easy to fit directly over existing timber fascias

- Available in different styles to suit different architectural styles
- Premium-quality, dense extrusions – for a robust, straight-edged roofline that retains its shape
- Manufactured from lead-free calcium organic PVC-U compound – for minimal environmental impact
- Designed for low-maintenance, long-life performance
- Quality assured BBA,
 CSTB accredited and BSI
 kitemarked product

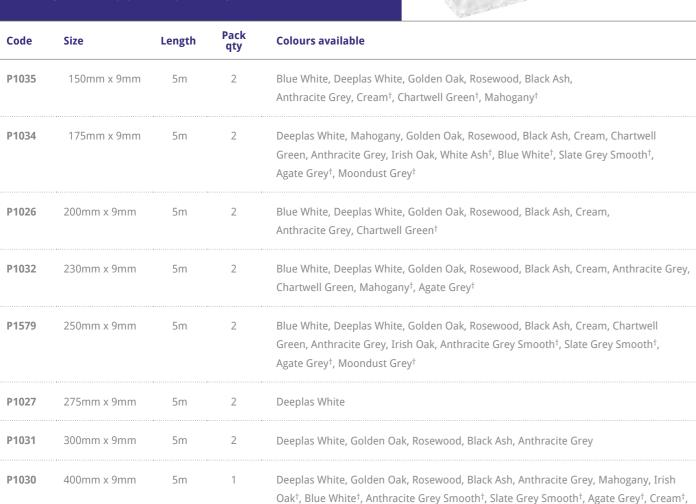


- 16 17 -

Square Edge Capping Board

Square Edge Capping Board 9mm

Stylish capping board designed for direct fixing to existing fascia or plywood (providing it is sound)





Chartwell Green[†], Moondust Grey[†]

Square Edge Capping Board Accessories





Agate Grey Anthracite Grey,


Chartwell Green[†], Smooth[†],

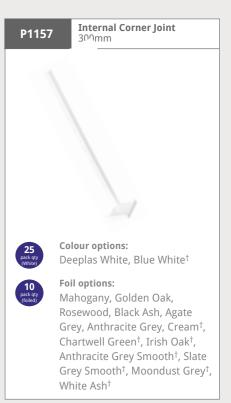
Grey[†], White Ash[†]

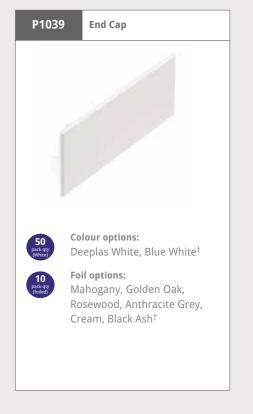
Slate Grey Smooth[†], Moondust











CAPPING BOARDS

Ogee Capping Board

Ogee Capping Board 9mm

Decorative Ogee Capping Boards are designed for direct fixing to existing fascia or plywood (providing it is sound)

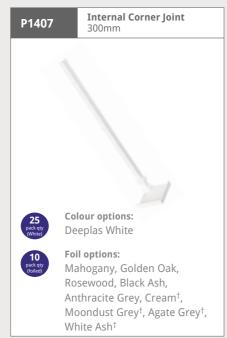


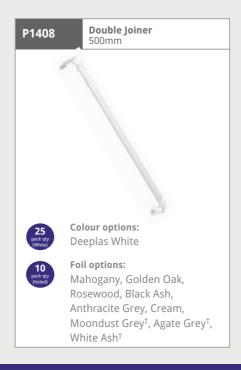
Code	Size	Length	Pack qty	Colours available
P1400	150mm x 9mm	5m	2	Deeplas White
P1401	175mm x 9mm	5m	2	Deeplas White, Mahogany, Golden Oak, Rosewood, Black Ash, Anthracite Grey, Cream [†] , Moondust Grey [†] , Agate Grey [†] , White Ash [†]
P1402	200mm x 9mm	5m	2	Deeplas White, Mahogany, Golden Oak, Black Ash, Anthracite Grey
P1403	225mm x 9mm	5m	2	Deeplas White, Mahogany, Golden Oak, Rosewood, Black Ash, Cream, Anthracite Grey, Moondust Grey [†] , Agate Grey [†] , White Ash [†]
P1404	300mm x 9mm	5m	2	Deeplas White
P1405*	400mm x 9mm	5m	1	Deeplas White, Mahogany, Golden Oak, Rosewood, Black Ash, Anthracite Grey, Cream [†] , Moondust Grey [†] , Agate Grey [†] , White Ash [†]

^{*} Please note: This product is double-ended

Ogee Capping Board Accessories







Hockey Nose Renovation Board

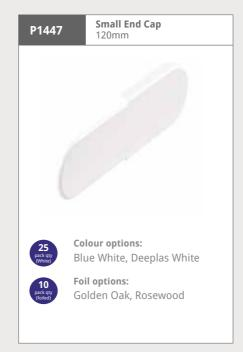
Hockey Nose Renovation Board
8mm

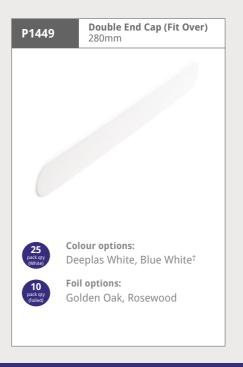


Code	Size	Length	Pack qty	Colours available
P1450	160mm x 8mm	5m	2	Blue White, Deeplas White, Golden Oak, Rosewood
P1451	180mm x 8mm	5m	2	Rosewood, Deeplas White, Golden Oak
P1452	210mm x 8mm	5m	2	Deeplas White
P1453	240mm x 8mm	5m	2	Blue White, Deeplas White, Golden Oak [†] , Rosewood [†]
P1454	260mm x 8mm	5m	2	Deeplas White, Blue White, White Ash [†]
P1455*	425mm x 8mm	5m	1	Deeplas White, Golden Oak [†] , Rosewood [†]

^{*} Please note: This product is double-ended

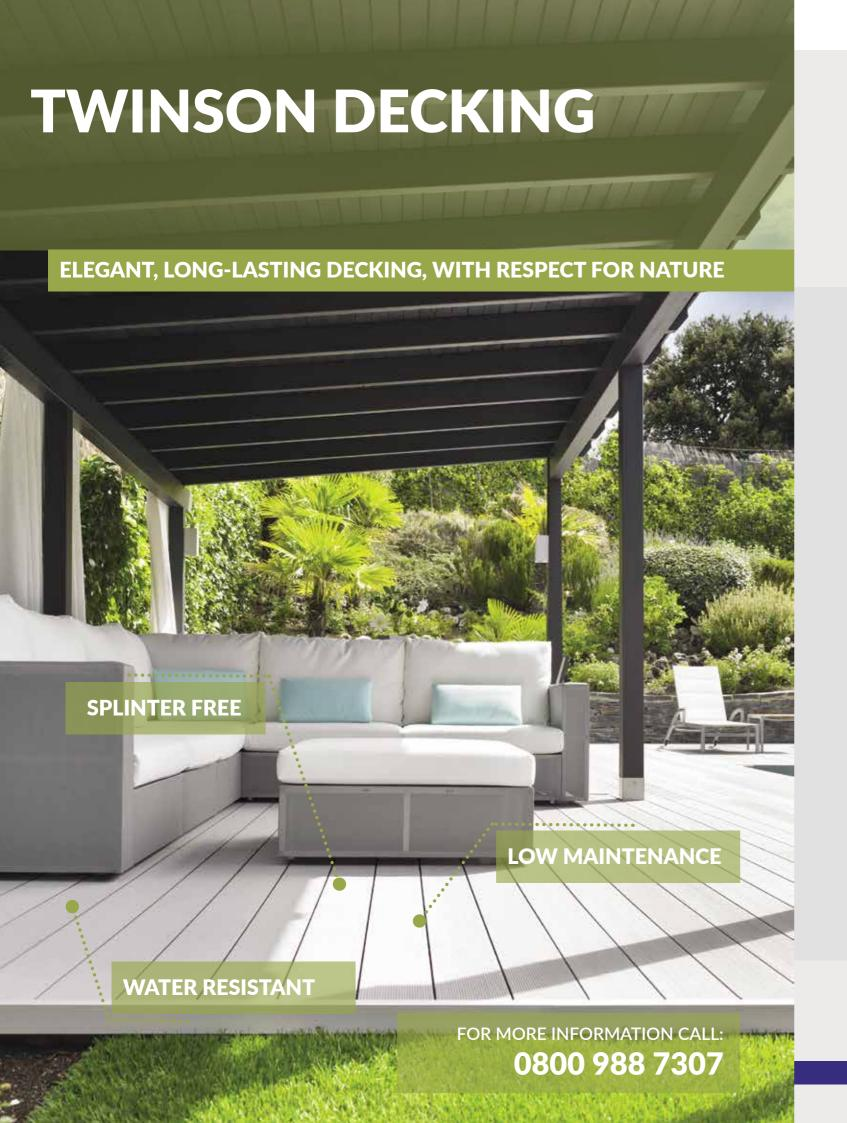
Hockey Nose Renovation Board Accessories





†Please note: This is a made-to-order colour

†Please note: This is a made-to-order colour



SOFFIT BOARDS

Light and easy to handle, our cost-effective soffits offer a fast and efficient solution

- Available in 3 styles: flat, vented and tongue & groove
- Manufactured from our lead-free calcium organic PVC-U compound, Deeplas soffit boards have a minimal environmental impact
- Benefit from a low-maintenance design that's been manufactured to last



SOFFIT BOARDS

Flat Soffit Board

Flat Soffit Board 9mm

Complete range of soffit boards are fully compatible with our fascia systems



Code	Size	Length	Pack qty	Colours available	
P1043*	100mm x 9mm	5m	5	Deeplas White, Golden Oak, Rosewood, Black Ash, Anthracite Grey, Blue White [†] Cream [†]	
P1045	125mm x 9mm	5m	4	Deeplas White	
P1040*	150mm x 9mm	5m	5	Blue White, Deeplas White, Golden Oak, Rosewood, Black Ash, Cream, Chartwell Green, Anthracite Grey, Mahogany [†]	
P1107	175mm x 9mm	5m	2	Deeplas White, White Ash, Golden Oak, Rosewood, Black Ash, Anthracite Grey, Agate Grey, Irish Oak [†] , Chartwell Green [†] , Anthracite Grey Smooth [†] , Slate Grey Smooth [†] , Cream [†] , Moondust Grey [†]	
P1072	200mm x 9mm	5m	2	Deeplas White, Golden Oak, Rosewood, Black Ash, Anthracite Grey, Chartwell Green [†] , Agate Grey [†] , Cream [†]	
P1041*	215mm x 9mm	5m	2	Blue White, Deeplas White, Golden Oak, Rosewood, Black Ash, Cream, Anthracite Grey	
P1073	225mm x 9mm	5m	2	Deeplas White, Black Ash, Anthracite Grey, Golden Oak [†] , Rosewood [†] , Anteak [†] , Agate Grey [†]	
P1074	250mm x 9mm	5m	2	Blue White, Deeplas White, Golden Oak, Rosewood, Black Ash, Cream, Anthracite Grey, Irish Oak, Agate Grey, Chartwell Green [†] , Anthracite Smooth [†] , Slate Grey Smooth [†] , Mahogany [†] , White Ash [†] , Moondust Grey [†]	
P1042	300mm x 9mm	5m	2	Deeplas White, Golden Oak, Rosewood, Black Ash, Cream, Anthracite Grey, Blue White [†] , White Ash	
P1075*	400mm x 9mm	5m	2	Deeplas White, Golden Oak, Rosewood, Black Ash, Anthracite Grey, Anthracite Grey Smooth [†] , Slate Grey Smooth [‡] , Agate Grey, Cream [‡] , White Ash [‡] , Moondust Grey [‡]	
P1227	450mm x 9mm	5m	1	Deeplas White, Anthracite Grey	
P1228	500mm x 9mm	5m	1	Deeplas White, Anthracite Grey, Rosewood [†] , Golden Oak [†]	
P1229*	604mm x 9mm	5m	1	Deeplas White, Anthracite Grey, Golden Oak [†] , Rosewood, Black Ash, White Ash [†]	

Flat Vented Soffit Board

Flat Vented Soffit Board 9mm



Code	Size	Length	Pack qty	Colours available
P1043 571	100mm x 9mm	5m	5	Deeplas White
P1040 571	150mm x 9mm	5m	5	Deeplas White, Black Ash
P1107 571	175mm x 9mm	5m	2	Deeplas White, Black Ash, Anthracite Grey
P1041 571	215mm x 9mm	5m	2	Deeplas White, Black Ash
P1074 571	250mm x 9mm	5m	2	Deeplas White, Black Ash, Anthracite Grey, Golden Oak [†] , Rosewood [†]
P1042 571	300mm x 9mm	5m	2	Deeplas White, Anthracite Grey, Rosewood [†] , Black Ash [†]
P1075 571	400mm x 9mm	5m	1	Deeplas White, Golden Oak [†] , Rosewood [†] , Black Ash [†]
P1227 571	450mm x 9mm	5m	1	Deeplas White
P1229 571	600mm x 9mm	5m	1	Deeplas White



†Please note: This is a made-to-order colour

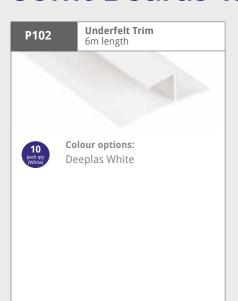
†Please note: This is a made-to-order colour

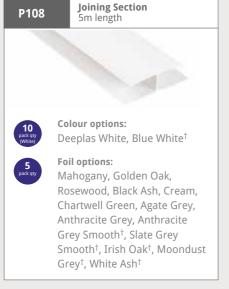
^{*} Please note: This product is double-ended

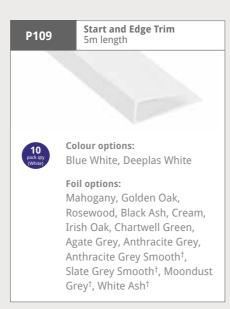
Vented Hollow Soffit Board



Soffit Boards Trims



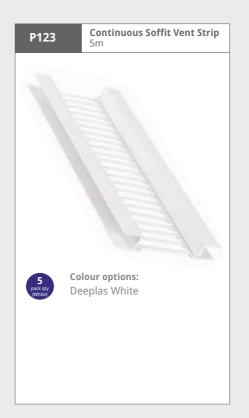




Hollow Soffit Board

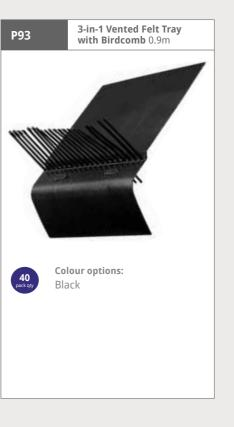


Ventilation Accessories







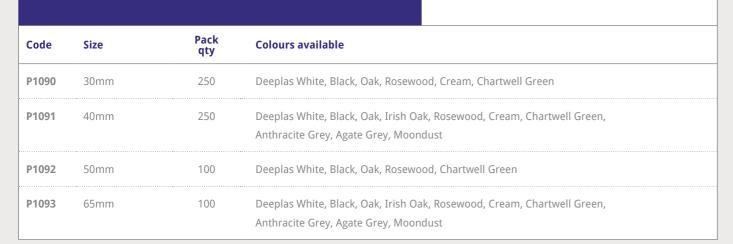


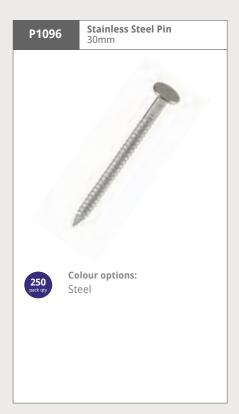
PINS AND FIXINGS

Pins and Fixings

PVC Headed Pins

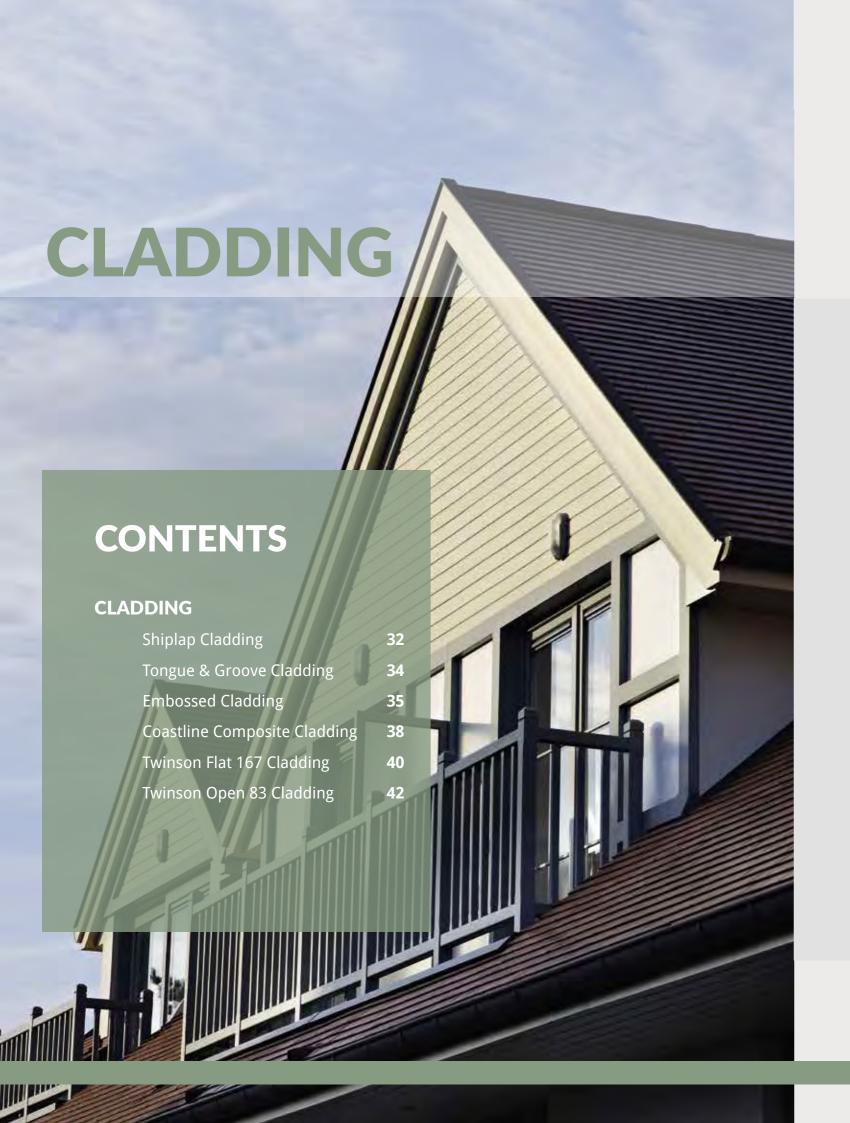
For a colour-matched fixing solution







For more information on the Oasis range visit deeplas.co.uk



CLADDING

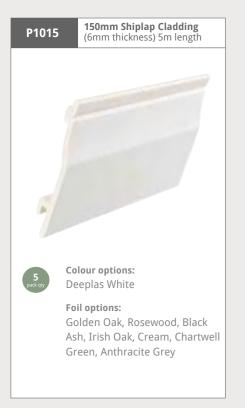
Weather-resistant, attractive, low-maintenance cladding

- Available in four styles:
 Coastline composite, tongue &
 groove, standard shiplap and
 embossed cladding
- Ideal for replacing rotting timber cladding or covering unsightly brickwork
- Offers better thermal insulation than brick, concrete or timber
- Full range of finishing PVC-U trims available



SHIPLAP CLADDING

Shiplap Cladding







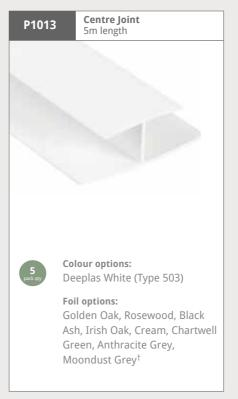
Shiplap Cladding Trims

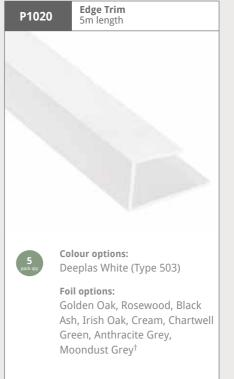






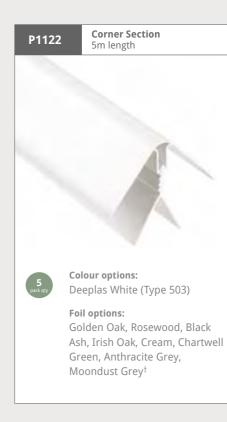
Shiplap Cladding Trims











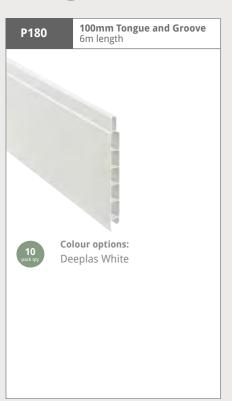


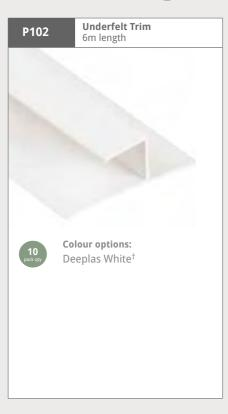
33

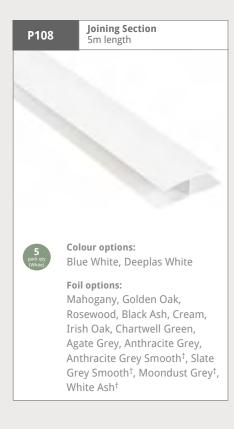
TONGUE & GROOVE CLADDING

EMBOSSED CLADDING

Tongue & Groove Cladding Board and Trims

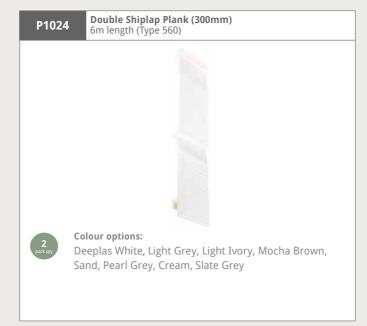








Embossed Cladding Board and Trims











DEEPLAS

WHITE



LIGHT GREY LIGHT IVORY



MOCHA



SAND



PEARL GREY





0096 - 0684 - CREAM SLATE GREY


- 34 35 -

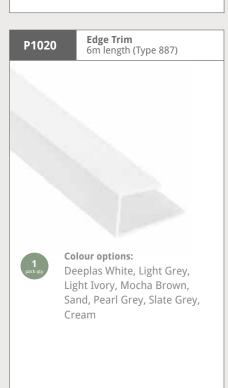
EMBOSSED CLADDING

Embossed Cladding Board Trims















Give your customers a chance to make more out of their garden with a bespoke **Garden Room**.

The range of Garden Rooms can be tailored to specific requirements, handmade to order and can be delivered within 8 weeks.

The **Steel Frame Garden Room**, in addition a choice of exterior finishes, comes with a completely insulated frame and the option to add an Interior Decor Pack to give an interior finish to suit your customer.



Price includes:

- ▶ Prefabricated SIP panel construction with a 15 year guarantee
- ▶ 12 sizes available 2 depths x 6 widths
- ▶ Zero maintenance PVC vertical cladding in 4 colours
- ▶ Real wood vertical cladding in 2 colours
- ▶ EPDM rubber roof
- ▶ Large PVCU sliding door in anthracite grey
- ▶ Canopy option available on all room sizes
- ▶ 1.2m additional storage option available
- ▶ Steel adjustable base as standard
- ▶ Internal fitted with OSB, optional plastered walls
- ▶ 4 internal spotlights, 1 switch and 3 double sockets
- ▶ Internal 2kw panel heater included as standard



Price includes:

- ▶ EPDM rubber roof system
- ▶ PVC Patio or French Door and colour options
- ▶ Optional extra Bi-fold door
- ▶ Optional 600mm Corner PVC Window
- ▶ Composite Coastline Cladding in a choice of 6 colours
- ▶ External lights included
- ▶ 10 Year Guarantee

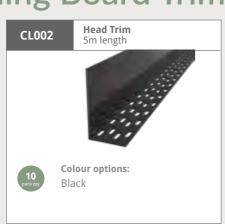
COASTLINE CLADDING

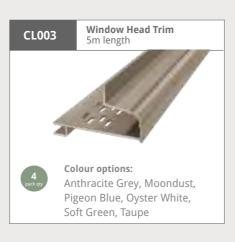




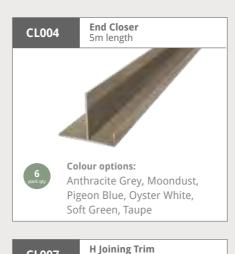
Coastline Cladding Board Trims

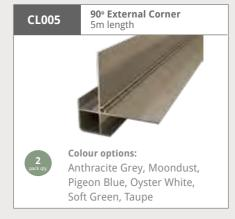




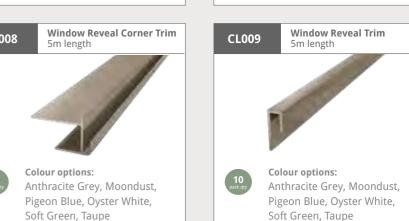


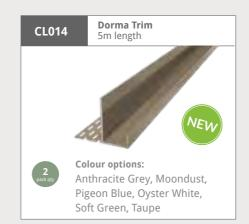
Coastline Cladding Board Trims









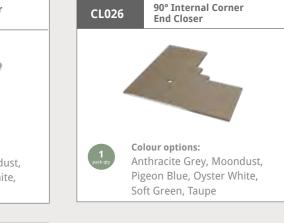


Anthracite Grey, Moondust,

Pigeon Blue, Oyster White,

Soft Green, Taupe





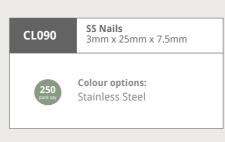
90° Internal Corner

Anthracite Grey, Moondust, Pigeon Blue, Oyster White,

Soft Green, Taupe

CL006






TWINSON FLAT 167 CLADDING





Twinson Premium Cladding Board Trims





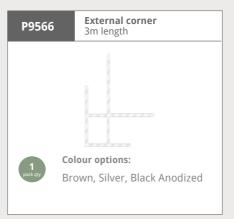


Twinson Premium Cladding Board Trims

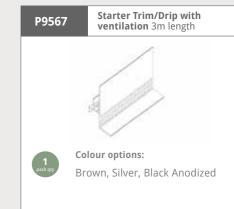


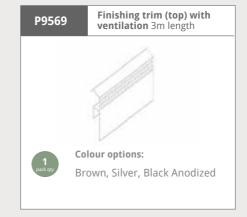






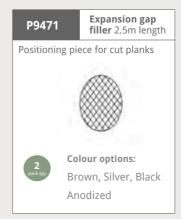


















- 40

TWINSON OPEN 83 CLADDING





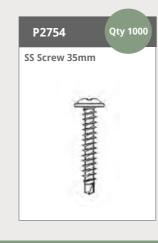




Fast Open 83 Fixings









COMPOSITE FENCING FROM DEEPLAS





A QUICK AND EASY SOLUTION

The unique finish of composite fencing will add beauty and complement a gardens' natural surroundings. These incredibly light fencing panels are incredibly strong, making general handling and transportation easy.

Environmentally friendly, our composite fencing is manufactured from 75% recycled materials with a composite skin. You can be assured that you are protecting the world's natural resources and helping the environment.


BENEFITS OF COMPOSITE FENCING







SEE THE TRANSFORMATION



COLOURS AVAILABLE





CONTENTS

INTERIORS

Roomline

45

Architraves & Skirting

49

ROOMLINE

A range of high quality internal PVC-U products which are low-maintenance and offer great value

- No sanding, painting or treatment ever!
- Glue-on fitting with standard building adhesives
- No maintenance just wipe clean
- Durable, scratch-resistant finish
- Integral low-voltage cable tidy solution
- Manufactured from recycled PVC-U for minimal environmental impact

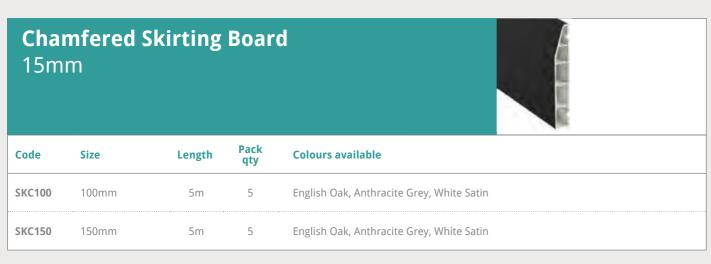


ROOMLINE

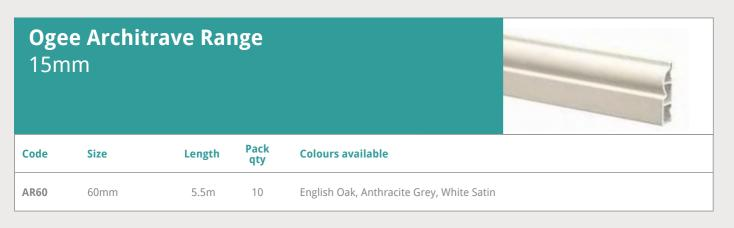
Ogee Skirting Board



Chamfered Skirting Board



Ogee Architrave



Chamfered Architrave



Ogee Skirting Board Accessories





Code	Size	Description	Pack qty	Colours available
SK100CTEP2	100mm	90° External Corner	2	English Oak, Anthracite Grey, White Satin
SK100CTIP4	100mm	90º Internal Corner	4	English Oak, Anthracite Grey, White Satin
SK150CTEP2	150mm	90º External Corner	2	English Oak, Anthracite Grey, White Satin
SK150CTIP4	150mm	90º Internal Corner	4	English Oak, Anthracite Grey, White Satin
SK100J64	N/A	In-line Joint Moulding	10	White



- 46 47 -

Chamfered Skirting Board Accessories

90 Degree Internal/External Corner Kit



Code	Size	Description	Pack qty	Colours available
SKC100CTEP2	100mm	90° External Corner	2	English Oak, Anthracite Grey, White Satin
SKC100CTIP4	100mm	90º Internal Corner	4	English Oak, Anthracite Grey, White Satin
SKC150CTEP2	150mm	90º External Corner	2	English Oak, Anthracite Grey, White Satin
SKC150CTIP4	150mm	90º Internal Corner	4	English Oak, Anthracite Grey, White Satin

Ogee Architrave Accessories

DIY Door Kit (Single Door Kit) & 90 Degree Architrave Trim Kit





Code	Size	Description	Pack qty	Colours available
AR60SDK	N/A	Door Kit	2 x 2.25m Architrave Lengths 1 x 1m Architrave Length	English Oak, Anthracite Grey, White Satin
			1 x Pack of Mouldings (Contains 4 x Internal Corner Pieces and 2 External Corner Trims)	
AR60K6	60mm	90° Trim Kit	4 x Internal Corner Pieces 2 x External Corner Trims	English Oak, Anthracite Grey, White Satin
AR60K60	60mm	90° Trim Kit	40 x Internal Corner Pieces 20 x External Corner Trims	English Oak, Anthracite Grey, White Satin

ARCHITRAVES AND SKIRTING

Quick and easy to install – no need for nailing, sanding or painting

- Simple wipe-clean surfaces will retain good-as-new appearance
- Suitable for use around windows, floors and more
- Manufactured from lead-free calcium organic PVC-U compound – for minimal environmental impact
- Designed for low-maintenance, long-life performance



48 49

ARCHITRAVES

Castellated Architrave

Castellated Architrave 6mm Ideal for finishing interiors. **Pack** Colours available Code Size Length qty P1087 40mm 5m 10 Blue White, Deeplas White, White Ash, Mahogany, Golden Oak, Black Ash, Rosewood, Chartwell Green, Anthracite Grey, Anthracite Grey Smooth, Slate Grey, Slate Grey Smooth, Moondust Grey, Agate Grey, Irish Oak, Cream, Black Smooth, Anteak[†] P1088 60mm Blue White, Deeplas White, White Ash, Golden Oak, Black Ash, Rosewood, 5m Chartwell Green, Anthracite Grey, Anthracite Grey Smooth, Black Smooth, Mahogany, Irish Oak, Cream, Agate Grey, Slate Grey, Moondust Grey, Slate Grey Smooth[†], Anteak[†] P1089 5m Blue White, Deeplas White, White Ash, Golden Oak, Black Ash, Rosewood, 90mm Anthracite Grey, Anthracite Grey Smooth, Cream, Agate Grey, Black Smooth, Irish Oak, Anteak[†], Mahogany[†], Chartwell Green[†], Slate Grey[†], Slate Grey Smooth[†], Moondust Grey[†]

Flatback Architrave



Bullnose Architrave

Bul l 9mr		chitrave			
Code	Size	Length	Pack qty	Colours available	
P1047	45mm	5m	10	Deeplas White	

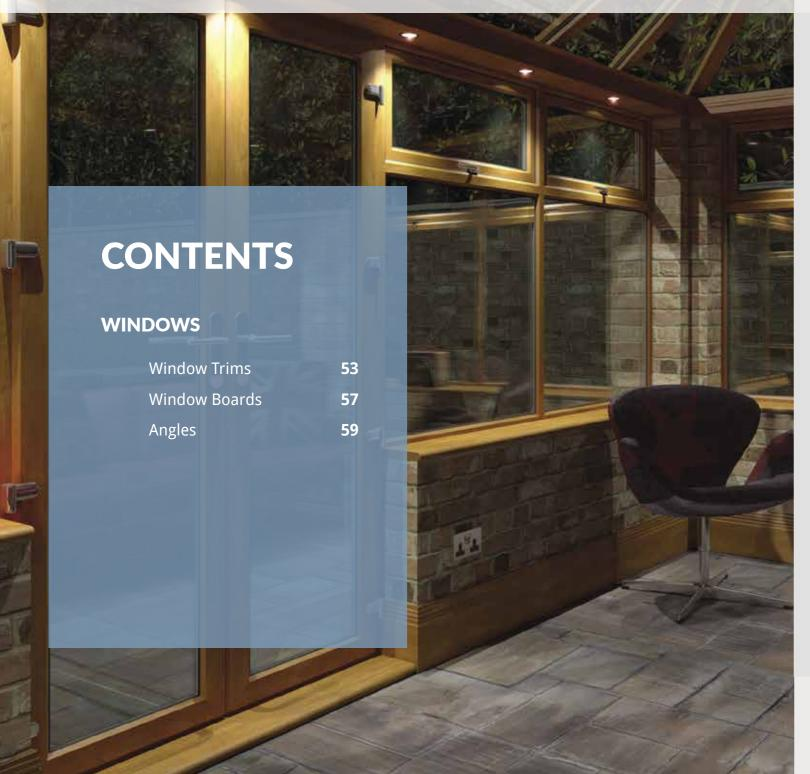
Reversible Architrave





 $^{\circ}$ 50 51





WINDOW TRIMS

Precision-manufactured, easy-fit window trims

- Suitable for use around windows
- Robust components designed for long-life performance
- Manufactured from leadfree calcium organic PVC-U compound – for minimal environmental impact
- Improved sightlines that create a clean, quality finish
- Available in a choice of colours to suit all window profiles



WINDOW TRIMS

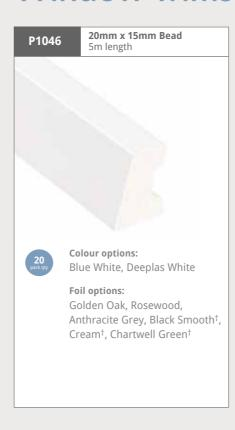
Window Trims

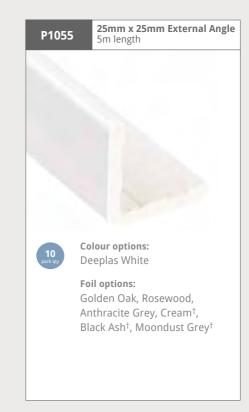


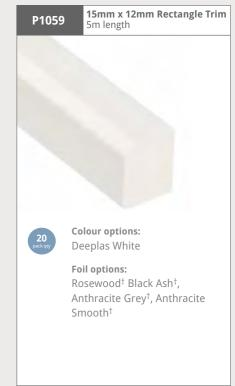


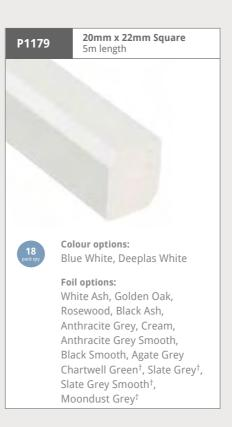


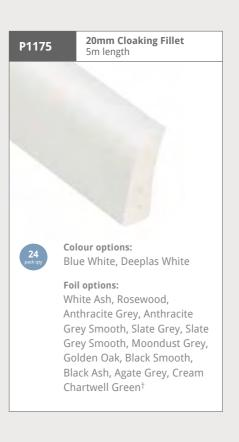
Window Trims











†Please note: This is a made-to-order colour

1124 -

ANTEAK

1013 -

BLACK SMOOTH

†Please note: This is a made-to-order colour



A modern conservatory for the 21st century

Our latest contemporary conservatory offer uses a combination of an exclusive pilaster system, a slimline roof system and a modern highline gutter to create a conservatory for the 21st century.

- New Pilaster design with Coastline or Ecoscape Cladding
- Slimline conservatory roof system allows spans of up to 5.5m
- Modern highline gutter designed for ease of installation
- Quotes and amends in under an hour
- Delivered to site in as little as 5 days

For more information on our contemporary conservatory range visit deeplas.co.uk.





WINDOW BOARDS

Easy-to-handle boards make fitting quick and simple


- Long-life, hard-wearing laminate surface to protect against scratches, fading and water
- Robust, heavy-duty wood fibre laminate profile provides a rigid, sturdy base
- Window board base material made with wood fibres
- Easy-to-handle boards make fitting quick and simple
- Full range of colour-matched end caps and joiners for a high-quality installation and professional finish



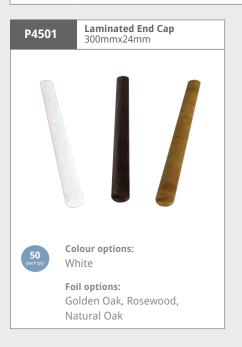
WINDOW BOARDS ANGLES

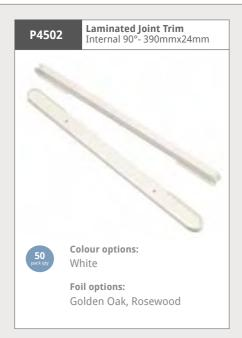
Windows Boards and Accessories

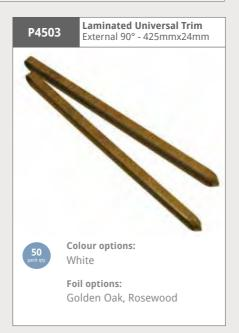
Windows Boards 23mm



Code	Size	Length	Pack qty	Colours available
P4515	150mm x 23mm	5m	1	White, Natural Oak [†] , Golden Oak [†] , Rosewood [†]
P4518	180mm x 23mm	5m	1	White, Golden Oak [†] , Rosewood [†]
P4520	200mm x 23mm	5m	1	White, Natural Oak, Golden Oak, Rosewood
P4522	225mm x 23mm	5m	1	White
P4525	250mm x 23mm	5m	1	White, Natural Oak, Golden Oak, Rosewood
P4530	300mm x 23mm	5m	1	White, Golden Oak [†] , Rosewood [†]
P4560	600mm x 23mm	3m	1	White, Golden Oak [†] , Rosewood [†]
P4590	900mm x 23mm	3m	1	White, Golden Oak [†] , Rosewood [†]





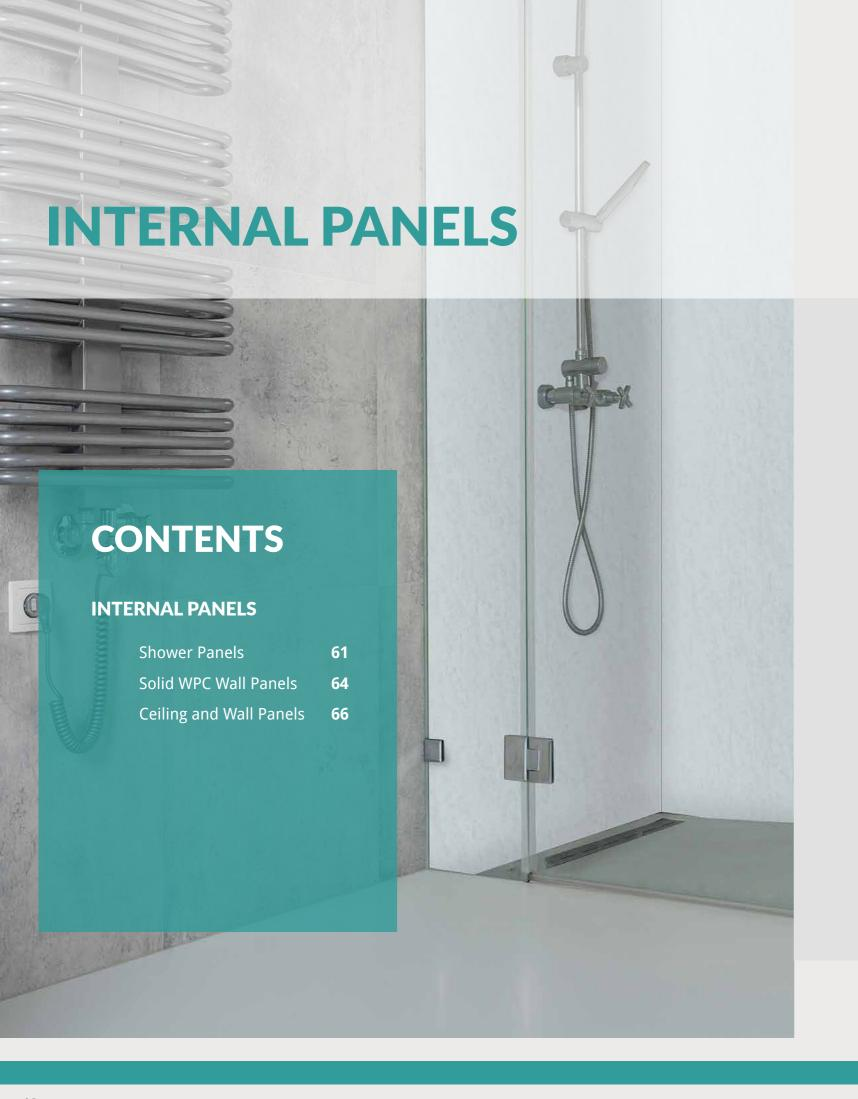


Standard Angles

Star	ndard Angles			
Code	Size	Length	Pack qty	Colours available
P195	25mm x 25mm x 1mm	5m	20	Deeplas White
			10	Rosewood [†] , Golden Oak [†]
			5	Black Ash, Anthracite Grey, Cream [†]
P194	30mm x 30mm x 2mm	6m	5	Deeplas White, Rosewood [†] , Golden Oak [†]
P190	40mm x 40mm x 3mm	6m	5	Deeplas White, Black Ash, Rosewood, Golden Oak, Cream, Anthracite Grey
P3783	60mm x 40mm x 3mm	6m	5	Deeplas White, Golden Oak [†] , Rosewood [†]
P3394	100mm x 100mm x 3mm	6m	5	Deeplas White, Anthracite Grey, Black Ash [†] , Rosewood [†] , Golden Oak [†] , Cream [†]

Variable Angles

Code Size Length qty Pack qty Colours available P472 50mm x 1.8mm 6m 10 Deeplas White P468 100mm x 1.8mm 6m 10 Deeplas White



SHOWER PANELS

More than just a shower panel, these panels can be used to finish the walls in other areas of the home from the garage to garden rooms

- Simple to clean
- Easy to install
- Waterproof
- Impact resistant



Deeplas Tongue & Groove Shower or Wall Panels

Every Deeplas shower panel is 900mm wide - 2400mm long -10mm thick.

Deeplas shower panels are ideal for bathroom, shower enclosure and wet rooms, a perfect alternative to traditional ceramic tiles.

With no grouting required this makes the panels quick and easy to fit and eradicates the potential for build-up of mould, making it a more hygienic panel finish. Basic DIY tools are all you need for a simple, straightforward installation.

The smooth finish of these panels makes cleaning extremely easy - just a simple wipe down with a warm cloth.

Deeplas has a range of modern and aesthetically pleasing trims available to ensure the joins are sealed correctly. To ensure your panels are 100% watertight a thin bead of silicone should be used inside the trim then the panel should be inserted into the trim. Once this silicone has dried the shower enclosure is then ready to use. This will give you a beautiful wet room or shower enclosure which is 100% waterproof.


Deeplas shower panels are 100% lead free and have a 5-year guarantee given a perfect finish that will last.

More than just a shower panel, these panels can be used to finish the walls in other areas of the home from garage and loft conversions to garden rooms or office spaces.

Available in a range of 14 colours and finish options, this ensures that there is a design to enhance any shower or bathroom interior.

Tongue & Groove Shower Panel10mm thick


The Deeplas shower panels are ideal for bathroom, shower enclosure and wet rooms, a perfect alternative to traditional ceramic tiles



Code	Colours available
900-5362-001-2.4	Light Grey Mist Gloss
900-5369-001-2.4	Marble Beige Gloss
900-5364-001-2.4	Sparkle White Gloss
900-5363-001-2.4	Marble Grey Gloss
900-5374-001-2.4	White Gloss
900-5600-001-2.4	Sparkle Grey Gloss
900-5601-001-2.4	Stone Beige Matt
900-5602-001-2.4	Grey Slate Matt
900-5603-001-2.4	Carrera Gloss
900-5604-001-2.4	Galaxy Black Gloss
900-5605-001-2.4	Galaxy Grey Gloss
900-5606-001-2.4	Galaxy White Gloss
900-5607-001-2.4	Grey Stone Matt
900-5608-001-2.4	Metallic Stone Matt

Various colours	Edge Trim	
1 pack gty		
Code	Length	Colours available
294-5002-000-2.4		
294-5002-000-2.4	2400mm	Polished Chrome
294-5402-000-2.4	2400mm 2400mm	Polished Chrome Brushed Metal

Various colours	Mid joint	
1 pack qty	工	
Code	Length	Colours available
295-5002-000-2.4	2400mm	Polished Chrome
295-5402-000-2.4	2400mm	Brushed Metal
295-5403-000-2.4	2400mm	Anthracite









SOLID WPC WALL PANELS

Deeplas straight cut Wood Plastic Composite Wall Panels

Every Deeplas WPC wall panel is 1220mm wide - 2400mm long - 9mm thick

Deeplas Wood Plastic Composite wall panels are ideal for Domestic and Commercial

This range has been developed to satisfy the need for a hard wearing and durable wall solution that is sleek, modern and tough

WPC technology brings together the worlds of traditional and modern materials which result in the robust qualities of wood combined with the strength of modern plastic.

- Simple to clean
- · Easy to install
- Waterproof
- Impact resistant
- Fire rated to Class 2y (BS476 part 7 1997)

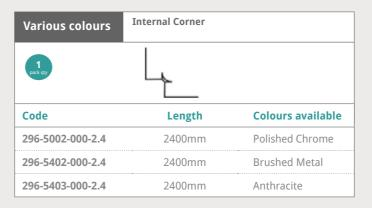
Available in a range of 8 colours with finishing trims to ensures that there is a design to enhance any domestic or commercial project.



Code	Colours available
1220-5610-000-2.4	White Marble
1220-5611-000-2.4	Stone Galaxy
1220-5612-000-2.4	Stone Black
1220-5613-000-2.4	Crystal Grey
1220-5614-000-2.4	Classic
1220-5615-000-2.4	Heritage
1220-5616-000-2.4	Storm Grey
1220-5617-000-2.4	Storm Blue

Various colours	Edge Trim	
1 neck dy		
Code	Length	Colours available
294-5002-000-2.4	2400mm	Polished Chrome
294-5402-000-2.4	2400mm	Brushed Metal
294-5403-000-2.4	2400mm	Anthracite

Various colours	Mid Joint	
1 pack qty		
Code	Length	Colours available
295-5002-000-2.4	2400mm	Polished Chrome
295-5402-000-2.4	2400mm	Brushed Metal
295-5403-000-2.4	2400mm	Anthracite







WHITE

MARBLE



STONE

GALAXY





STONE BLACK CRYSTAL GREY







5614 5615 **CLASSIC HERITAGE**

STORM GREY

STORM BLUE



CEILING AND WALL PANELS

Wall panels

Hygienic, easy-clean, waterproof wall panels in a choice of colours to suit all tastes

When you need clean, hygienic, moisture resistant wall coverings, the Decor system from Deeplas offers an attractive, easy clean solution that will enhance any room.

Suitable for a wide range of interiors

The waterproof tongue-and-groove panels are ideally suited for many rooms in the home, as well as shops, offices, shower rooms, steam rooms (up to 60°C), food preparation areas, laboratories and many more.

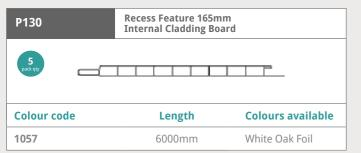
Ceiling panels

White waterproof panels provide an attractive wipe-clean ceiling for any application

If you need to create a clean, waterproof ceiling for any bathroom, shower enclosure or wet room, EasyCeil from Deeplas provides an ideal solution that will enhance the appearance of your room.

Premium-quality wipe-clean panels

The lightweight, white gloss panels are 100% waterproof and are embellished with chrome infills to create a premium-quality look. Panels are delivered with a protective film covering and once fitted can be kept in immaculate condition with a simple wipe clean. The White Oak ceiling panel is available with matching trims.



P200 EasyCeil	200mm Ceiling Board with silver strip		
8 pack qty			
Colour code	Length	Colours available	
Colour code	Length 2700mm	Colours available Glossy White	

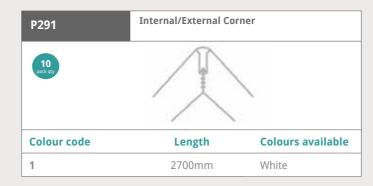
P500	Tile Design 500mm In	Tile Design 500mm Internal Cladding Board		
4 pack qty		<u> </u>		
Colour code	Length	Colours available		
5550	2700mm	Frosted Tile		
5551	2700mm	Hessian Tile		
5552	2700mm	Mocca Tile		

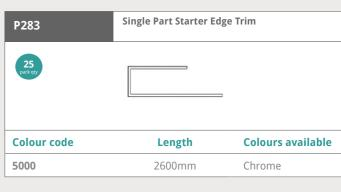
P250	Flush Fit 250mm Inter	Flush Fit 250mm Internal Cladding Board		
10 pack qty		<u>-</u> -		
Colour code	Length	Colours available		
1	2700mm	Glossy White		
5350	2700mm	Midnight Haze		
5354	2700mm	Misty Grey		
5356	2700mm	Harvest Sand		
5347	2700mm	White Sparkle		
5348	2700mm	Black Sparkle		

10 pack qty			
Colour code	Length	Colours available	
5330	2700mm	Mellow Bark	
5331	2700mm	Intense Bark	
5332	2700mm	Soft Bark	
5333	2700mm	Coastal Drift	
5334	2700mm	Natural Drift	
5335	2700mm	Storm Drift	

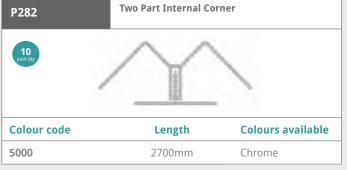




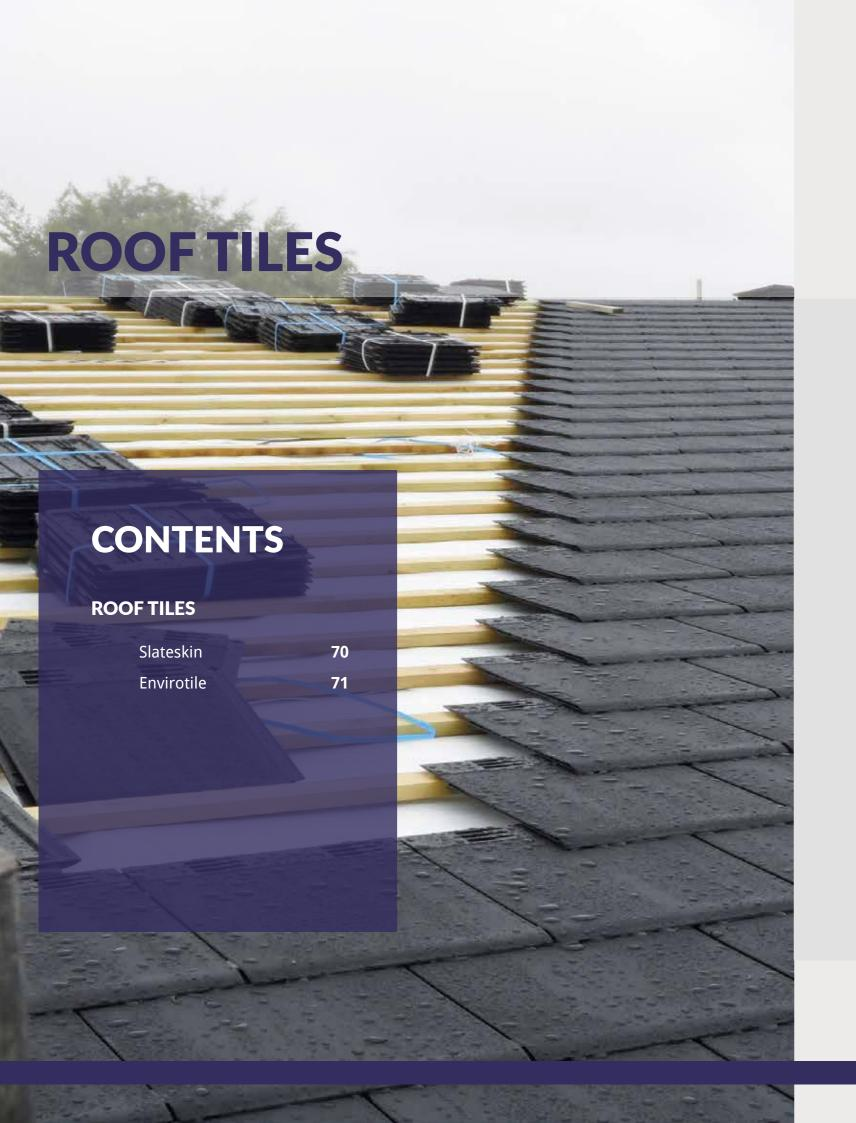












ROOF TILES

High-quality rainwater systems, ideal for small and large scale projects

- These roof tiles are ideal for use with the Equinox warm roof system for conservatories, or can be used on other structures, such as lean-tos, garages, sheds and garden rooms
- Sheet tiling systems allow you to fit a realistic slate-effect, water-resistant system to conservatory roofs in around 50% less time
- Suitable for roof projects with a 5° to 35° pitch



SLATESKIN TILE SHEETS

SLATESKIN - NO COMPROMISE ON BUILD

UP TO 50% FASTER TO INSTALL THAN AUTHENTIC **CONSERVATORY TILING METHODS**

EASY-FIT SHEET SYSTEM

PRECISION-ENGINEERED FOR ENHANCED PERFORMANCE

25 YEAR GUARANTEE FOR PEACE OF MIND

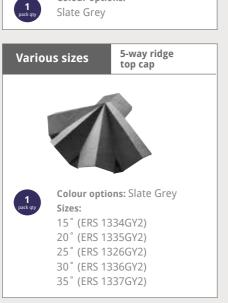
Slateskin Tile Sheet Available in 6m, 4m or 2m wide

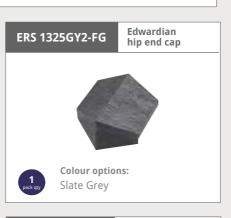
Pack Code Colours available Length qty ERS 1340 Seen face 580mm 6m (ERS 1340GY2-6M) x 640mm deep 4m (ERS 1340GY2-4M) Slate Grey 2m (ERS 1340GY2-2M)

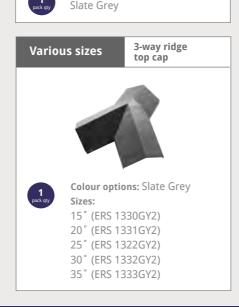












ENVIROTILE ROOF TILES

ENVIROTILE - SUSTAINABLE ROOF **TILING SYSTEM**

ONLY 20% OF THE WEIGHT OF CONCRETE TILES REDUCES CARRY LOADS

MORE SECURE WITH UNIQUE FITTING SYSTEM

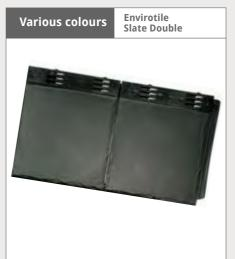
MADE FROM 75% RECYCLED MATERIALS

40 YEAR GUARANTEE FOR PEACE OF MIND

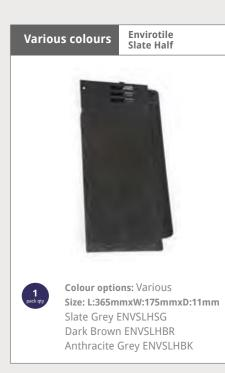
Envirotile slate



Colour options: Various Size: L:365mmxW:325mmxD:11mm Slate Grey ENVSLSSG Dark Brown ENVSLSBR Anthracite Grey ENVSLSBK

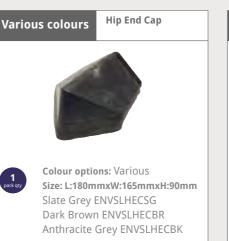



Colour options: Various Size: L:365mmxW:630mmxD:11mm Slate Grey ENVSLDSG Dark Brown ENVSLDBR Anthracite Grey ENVSLDBK











ENVIROTILE ROOF TILES

Envirotile slate





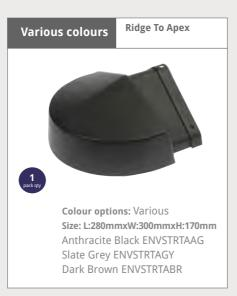
Envirotile standard









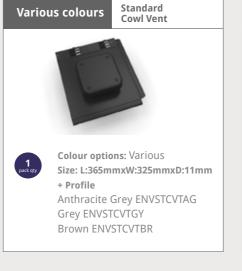


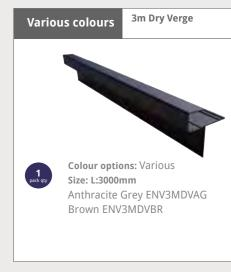




Envirotile slate/standard components











Anthracite Grey ENVDVBAG

Brown ENVDVBBR





ENVIROTILE ROOF TILES















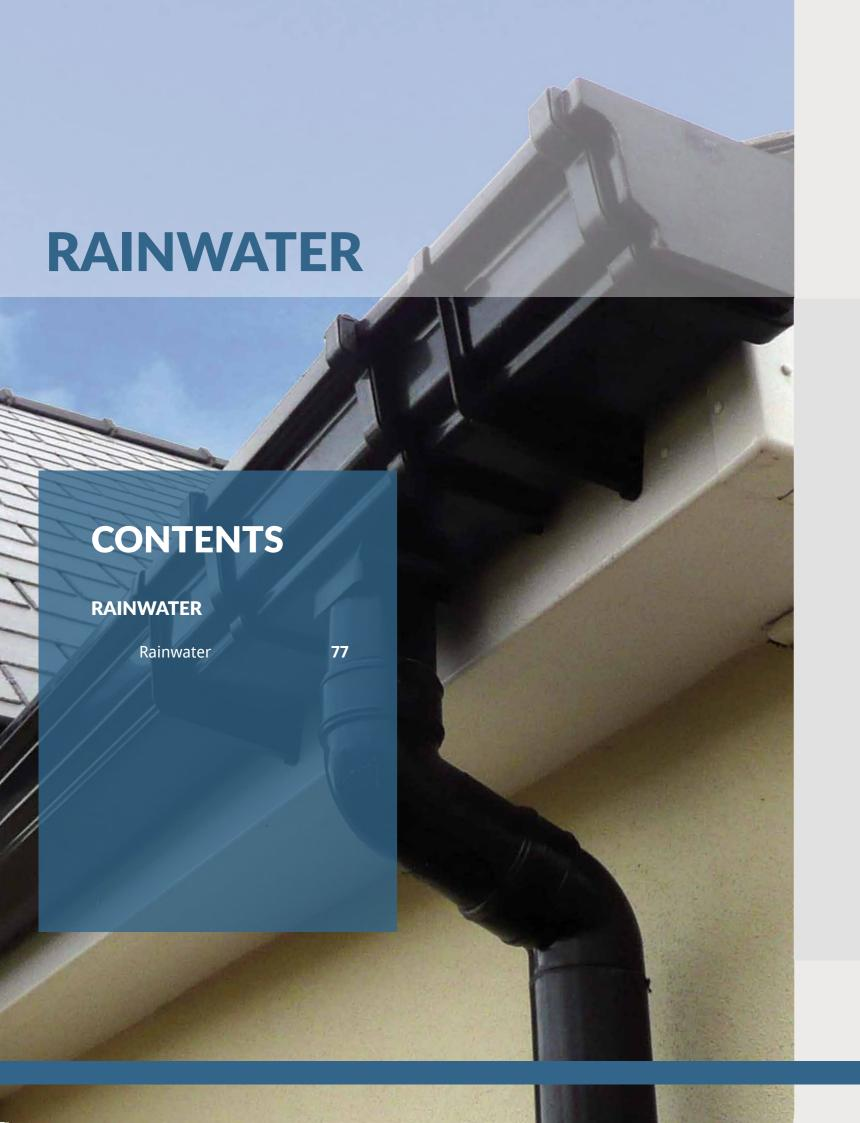




Size: 90mm Pack contents: 1 x bracket 6 x screws







RAINWATER

High-quality rainwater systems, ideal for small and large scale projects

- Suitable for both domestic and commercial applications, we offer a range of guttering options
- High-capacity gutters and downpipes available, suited for larger commercial buildings



Square-Line Rainwater System – 114 x 59mm

Square-Line Rainwater System (114mm)

The square-line rainwater system has an easy clip design with rounded ends to ensure simple installation. The system is suited to residential applications, and is compatible with many other existing systems.

Colours									
Description	Pack qty	WH White	BK Black	BN Brown	CB Clay Brown	A Anthracite Grey	GR Grey	GLV Galvanised	
2m Gutter	5	•	•	†	†	•	-	-	
4m Gutter	5	•	•	†	†	•	-	-	
Union Bracket	30	•	•	†	†	•	-	-	
90° Angle	20	•	•	†	†	•	-	-	
135° Angle	20	•	•	†	†	•	-	-	
Fascia Bracket	100	•	•	†	†	•	-	-	
External Stop End	20	•	•	†	†	•	-	-	
Internal Stop End	20	•	•	†	†	•	-	-	
Top Hung Fascia Bracket	50	•	•	†	†	•	-	-	
Running Outlet	20	•	•	†	†	•	-	-	
Stop End Outlet	20	•	•	t	t	•	-	-	

Half-Round Rainwater System – 114 x 51mm

Half-Round Rainwater System (114mm)

The half-round rainwater system has an easy-clip design with rounded ends ensuring simple installation. The system is suited to residential applications, and is compatible with many other existing systems

Description	Pack qty	WH White	BK Black	BN Brown	Colours CB Clay Brown	A Anthracite Grey	GR Grey	GLV Galvanised
2m Gutter	5	•	•	†	-	•	t	-
4m Gutter	5	•	•	†	-	•	t	-
Union Bracket	30	•	•	Ť	-	•	t	-
90° Angle	20	•	•	Ť	-	•	Ť	-
135° Angle	20	•	•	†	-	•	Ť	-
Fascia Bracket	100	•	•	†	-	•	Ť	-
External Stop End	20	•	•	Ť	-	•	Ť	-
Internal Stop End	20	•	•	Ť	-	•	Ť	-
Running Outlet	20	•	•	†	-	•	Ť	-
Stop End Outlet	20	•	•	†	-	•	†	-

^{*} Please note: Pack quantities on grey will vary

† Made To Order • Colour In Stock - Colour Not Available † Made To Order • Colour In Stock - Colour Not Available

- 78

Ogee Rainwater System (128mm)

Ogee Rainwater System (128mm)

This system is ideal for use on larger residential buildings, smaller commercial premises and conservatory roof applications, as the system is sturdier due to the thick gutter extrusion.

	Colours									
	Description	Pack qty	WH White	BK Black	BN Brown	CB Clay Brown	A Anthracite Grey	GR Grey	GLV Galvanised	
	4m Gutter	5	•	•	†	†	-	-	-	
V	External Angle 90°	10	•	•	Ť	Ť	-	-	-	
	External Angle 135°	10	•	•	Ť	Ť	-	-	-	
	Internal Angle 90°	10	•	•	†	†	-	-	-	
	External Angle 150°	10	•	•	†	†	-	-	-	
5	Internal Angle 135°	10	•	•	†	†	-	-	-	
	Running Outlet	10	•	•	†	†	-	-	-	
	Stop End Outlet RH	10	•	•	Ť	†	-	-	-	
	Stop End Outlet LH	10	•	•	Ť	Ť	-	-	-	
Û	Union Bracket	10	•	•	t	Ť	-	-	-	

Ogee Rainwater System (128mm)

Ogee Rainwater System (128mm) Continued

This system is ideal for use on larger residential buildings, smaller commercial premises and conservatory roof applications, as the system is sturdier due to the thick gutter extrusion.

							Colours			
		Description	Pack qty	WH White	BK Black	BN Brown	CB Clay Brown	A Anthracite Grey	GR Grey	GLV Galvanised
coni to so	ects uare	UP TO SQ Adaptor LH	1	•	•	†	†	-	-	-
coni to so		UP TO SQ Adaptor RH	1	•	•	†	†	-	-	-
conito	ects half	UP TO HR Adaptor LH	1	•	•	†	†	-	-	-
cont	eer land	UP TO HR Adaptor RH	1	•	•	†	†	-	-	-
		Fascia Bracket	25	•	•	†	t	-	-	-
		Top Hung Fascia Bracket	25	•	•	†	t	-	-	-
	S	External Stop End RH	10	•	•	†	†	-	-	-
		External Stop End LH	10	•	•	†	t	-	-	-

† Made To Order • Colour In Stock - Colour Not Available † Made To Order • Colour In Stock - Colour Not Available

- 80

Deep Flow Rainwater System (114mm)

Deep Flow Rainwater System (114mm)

This system is ideal for properties with large roof areas such as terraced / community housing and light commercial buildings.

						Colours			
	Description	Pack qty	WH White	BK Black	BN Brown	CB Clay Brown	A Anthracite Grey	GR Grey	GLV Galvanised
	4m Gutter	5	•	•	†	-	•	-	-
1	Union Bracket	10	•	•	†	-	•	-	-
	Fascia Bracket	40	•	•	†	-	•	-	-
47	Running Outlet	10	•	•	†	-	•	-	-
	90° Angle	10	•	•	†	-	•	-	-
	135° Angle	10	•	•	†	-	•	-	-
O	External Stop End	10	•	•	t	-	•	-	-
	Internal Stop End	10	•	•	†	-	•	-	-

^{*} Please note: Pack quantities on grey will vary

Square Rainwater System (65mm)

Square Rainwater System (65mm)

The square line downpipe has an easy to clip design with rounded ends to ensure simple installation. The system is suited to residential application and is compatible with many other existing systems.

	Colours Description Pack WH BK BN CB Clay A Anthracite GR GLV										
	Description	Pack qty	WH White	BK Black	BN Brown	CB Clay Brown	A Anthracite Grey	GR Grey	GLV Galvanised		
	2.5m Pipe	5	•	•	†	†	•	-	-		
	4m Pipe	5	•	•	†	†	•	-	-		
	5.5m Pipe	5	•	•	†	†	•	-	-		
	90° Bend	30	•	•	†	†	•	-	-		
\$	112° Offset Bend	30	•	•	†	†	•	-	-		
	Shoe	30	•	•	†	†	•	-	-		
	Pipe Socket	10	•	•	†	†	•	-	-		
	112º Branch	10	•	•	†	†	•	-	-		
	Pipe Clip	100	•	•	†	†	•	-	-		
<	Pipe Clip (Flush)	100	•	•	†	•	•	-	-		
	Single Fix Downpipe Clip	40	•	•	†	•	•	-	-		

† Made To Order • Colour In Stock - Colour Not Available † Made To Order • Colour In Stock - Colour Not Available

Round Downpipe Rainwater System (68mm)

Round Downpipe Rainwater System (68mm)

The round downpipe has an easy to clip design with rounded ends ensuring simple installation. The system is suited to residential applications and is compatible with other existing systems.

	Description	Pack qty	WH White	BK Black	BN Brown	Colours CB Clay Brown	A Anthracite Grey	GR Grey	GLV Galvanised
	2.5m Pipe	5	•	•	†	t	•	†	-
	4m Pipe	5	•	•	†	t	•	†	-
	5.5m Pipe	5	•	•	†	t	•	Ť	-
•	90° Bend	30	•	•	†	t	•	†	-
8	112° Bend	30	•	•	†	†	•	†	-
•	Shoe	30	•	•	†	†	•	†	-
•	Pipe Socket	10	•	•	†	t	•	Ť	-
þ	112º Branch	10	•	•	†	†	•	Ť	-
∼ 5	Pipe Clip	100	•	•	†	t	•	†	-
6	Single Fix Downpipe Clip	40	•	•	†	†	•	†	-

^{*} Please note: Pack quantities on grey will vary

Adaptors

Adaptors									
						Colour			
	Description	Pack qty	WH White	BK Black	BN Brown	CB Clay Brown	A Anthracite Grey	GR Grey	GLV Galvanised
	Round Cast to Round PVC-U Adaptor	10	•	•	t	Ť	-	-	-
	Round to Ogee Adaptor LH	10	•	•	†	Ť	-	-	-
	Round to Ogee Adaptor RH	10	•	•	†	†	-	-	-
	Square to Round Adaptor	10	•	•	Ť	†	-	-	-
*	Square to Round Pipe	10	•	•	Ť	†	-	-	-
	Square to Ogee Adaptor LH (Not suitable for Universal Plus)	10	•	•	t	†	-	-	-
	Square to Ogee Adaptor RH (Not suitable for Universal Plus)	10	•	•	Ť	Ť	-	-	-

† Made To Order • Colour In Stock - Colour Not Available † Made To Order • Colour In Stock - Colour Not Available

Brackets & Accessories

Brackets & Accessories

The system is suited to residential application and is compatible with many other existing systems.

						Colours	5		
	Description	Pack qty	WH White	BK Black	BN Brown	CB Clay Brown	A Anthracite Grey	GR Grey	GLV Galvanised
A STATE OF THE PARTY OF THE PAR	Top Fix Rafter Bracket - Adjustable	10	-	-	-	-	-	-	•
	Slide Fix Rafter Bracket - Adjustable	10	-	-	-	-	-	-	•
	Hopper	5	•	•	†	†	•	†	-
	Adjustable Offset Bend	5	•	•	†	-	-	†	-
P	Balloon Guard	10	-	•	-	-	-	-	-
	Gutter Guard 10 x 500mm lengths (Sold in packs of 10 lengths)	10	-	•	-	-	-	-	-

^{*} Please note: Pack quantities on grey will vary

Commercial Rainwater System (150mm)

Commercial Rainwater System (150mm)

Designed to handle large volumes of water with ease, as the outlet design encourages a vortex effect for greater water flow down the pipe. The Commercial system is suited to commercial or large domestic housing projects.

						Colour	s		
	Description	Pack qty	WH White	BK Black	BN Brown	CB Clay Brown	A Anthracite Grey	GR Grey	GLV Galvanised
	4m Gutter	1	-	•	-	-	-	-	-
	90° Angle	1	-	•	-	-	-	-	-
3-	External Stop End	1	-	•	-	-	-	-	-
	Internal Stop End	1	-	•	-	-	-	-	-
C	Fascia Bracket	10	-	•	-	-	-	-	-
1	Running Outlet	1	-	•	-	-	-	-	-
	Union Bracket	1	-	•	-	-	-	-	-

† Made To Order • Colour In Stock - Colour Not Available † Made To Order • Colour In Stock - Colour Not Available

- 86

RAINWATER

Commercial Rainwater System (150mm) Continued

Commercial Rainwater System (150mm) Continued									
	Description	Pack qty	WH White	BK Black	BN Brown	Colour CB Clay Brown	s A Anthracite Grey	GR Grey	GLV Galvanised
	3m Plain End Pipe	2	-	•	-	-		-	-
	3m Socket-ended Pipe	2	-	•	-	-	-	-	-
	135° Offset Bend Top	1	-	•	-	-	-	-	-
	135° Offset Bend Bottom	1	-	•	-	-	-	-	-
7	Shoe	1	-	•	-	-	-	-	-
	Pipe Clip	1	-	•	-	-	-	-	-
	Hopper	1	-	•	-	-	-	-	-



A modern conservatory for the 21st century

Our latest contemporary conservatory offer uses a combination of an exclusive pilaster system, a slimline roof system and a modern highline gutter to create a conservatory for the 21st century.

- New Pilaster design with Coastline or Ecoscape Cladding
- Slimline conservatory roof system allows spans of up to 5.5m
- Modern highline gutter designed for ease of installation
- Quotes and amends in under an hour
- Delivered to site in as little as 5 days


For more information on our contemporary conservatory range visit deeplas.co.uk.





† Made To Order • Colour In Stock - Colour Not Available

88



Composite balustrades and railings complete any hollow decking project in style. High quality and durable, you can choose to match the decking colour or create a contrast with five colour options.

Available to order as a kit or as individual components. Composite balustrades and railings are sturdy and simple to install to any decking area, garden, outdoor space or holiday home.

BENEFITS OF BALUSTRADE



20 year guarantee



Strong and safe



Quick and easy



easy Low maintenance



Easy to clean



No painting

Warranty Details Balustrades

Deeplas Balustrades are covered by a twenty (20) year warranty against warping, cracking, splitting, rotting and fungal decay caused by manufacturing defects, when subject to normal use. For the full terms and conditions of this warranty please ask our Customer Care Team for further documentation.



For more information on our ballustrade range visit deeplas.co.uk

Composite hollow decking is perfect for gardens, patios, pool areas and holiday homes. Its recycled wood polymer construction makes composite wood so much more durable than timber. Composite wood

has added resistance to damage from a variety of the common threats to the appearance of decking; whether that be bicycles, barbecues, party-goers, paddling pools or garden furniture.

BENEFITS OF COMPOSITE HOLLOW DECKING



20 year guarantee



ntee Natural look



Durable and long lasting




Slip resistant



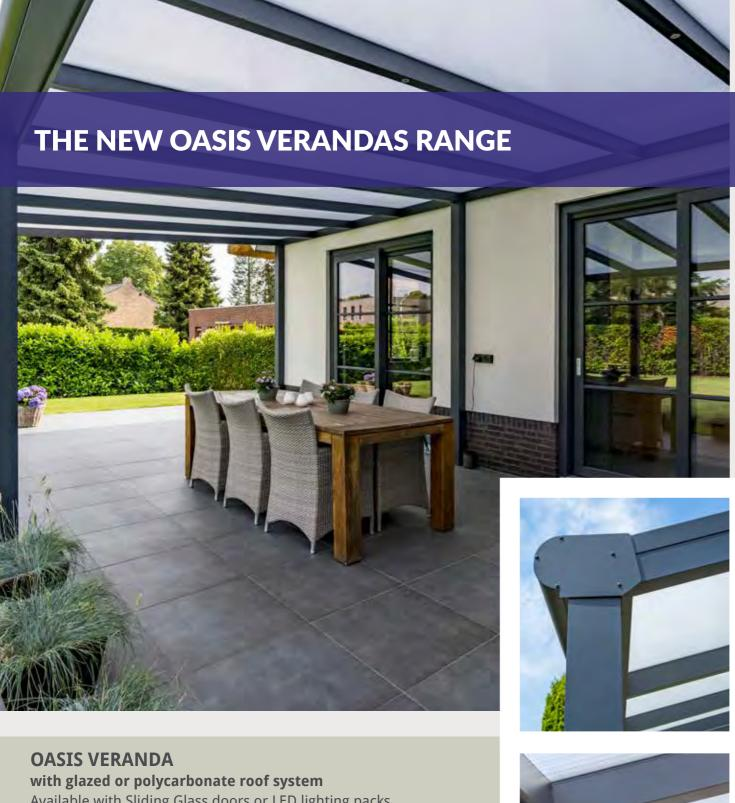
No painting or staining



Seamless installation with hidden fixings



For more information on our composite decking range visit deeplas.co.uk



Available with Sliding Glass doors or LED lighting packs

Oasis verandas come in two options. The glass veranda has a glazed roof, and the polycarbonate veranda has a polycarbonate roof with four colour options. In addition, you can choose from three frame colours and two types of leg, guttering and footplate. And you can choose to have it installed with one side attached to your house, or freestanding, away from the house.

They're available in three widths and five depths, ranging from our smallest at 4.06 x 2.50m, to our largest at 6.06 x 6m.

All our verandas have an aluminium frame in a choice of three colours: white textures, cream white or grey textured.

INTERESTED IN BECOMING A PREMIUM ROOFLINE INSTALLER?

FIND OUT MORE





Deeplas invites quality installers to become accredited installers

They must attend a training session at the dedicated Deeplas training centre, where they are shown how to fit our premium PVC-U products to exacting Deeplas standards.


After successfully completing the training, installers are awarded their accreditation, along with supporting marketing materials and samples.

If you require more information about our products or training facilities call our hotline on

0800 988 7305


For more information on our verandas range visit deeplas.co.uk

TRADE GUIDES



Roof Tiles Trade Guide

Code: DE0047 **DOWNLOAD ONLY**



Cladding Trade Guide

Code: DE00049 **DOWNLOAD ONLY**



Outdoor Living Brochure

Code: DE00001



Conservatories, Skylights Brochure

Code: DE00063

CUSTOMER GUIDES



Roomline Brochure Code: 83528



Skypod Brochure

Code: 83529

PRICE LIST



Skypod price list

Code: 83410



Equinox price list

Code: 83510



Oasis price list

Code: DE00058

Garden Rooms price list

Code: DE00018

INSTALLATION GUIDES



Skypod Installation Guide

Digital download

Envirotile Installation Guide

Digital download

🔹 deepla

INSTALLATION GUIDE ENVIROTILE

Composite Decking

INSTALLATION GUIDE COMPOSITE DECKING

depla

Installation Guide **Digital download**

Installation Guide

Balustrade

COMPOSITE BALUSTRADE INSTALLATION GUIDE

Digital download

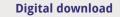
Kyube Timber Frame Garden Room Installation Guide

KYUBE TIMBER GARDEN BUILDII
INSTALLATION GUIDE

Digital download



Kyube Plus Garden Room Installation Guide





Louvred Pergola Installation Guide

Digital download



Deluxe Pergola Installation Guide

Digital download



Glass Veranda Installation Guide

Digital download




Digital download



Coastline Cladding Installation Guide





Equinox

Digital download



Roomline Installation Guide

Digital download



Composite Fencing Installation Guide

Digital download



Embossed Cladding Systems Installation Guide

Digital download



Cladding Installation Guide





Twinson Premium Twinson Composite Decking Installation Guide

Digital download

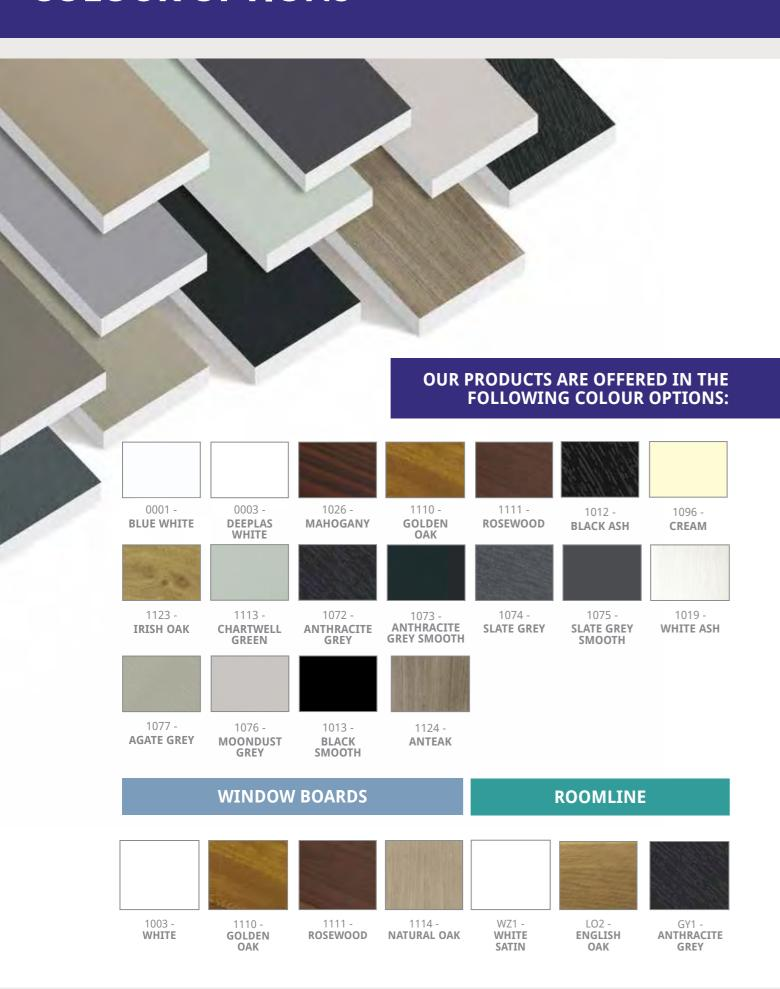
-- 94

LEAFLETS

Installer Scheme

Leaflet Code: 83440

COLOUR OPTIONS







0088 -

0090 -

0087 -

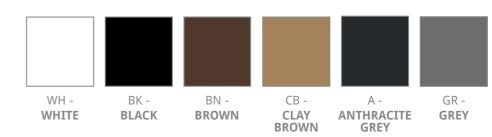


TP -


TAUPE

SG -

SOFT GREEN OYSTER WHITE



ACCREDITATIONS



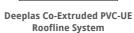
This Product Guide supersedes all previous issues. We reserve the right to amend specification prices at any time without prior notice.

It is not our policy to accept returned goods. However, in exceptional circumstances we may consider acceptance but this must be pre-arranged and will in all cases attract a handling charge of 25%. The Customer will be liable for the full amount in the event of a cancellation of the order.

Due to our policy of consistent improvement, all drawings, photographs and technical details are subject to change without notice. The profiles and colours shown may differ slightly in shape, scale and/or colour.

ACCREDITATIONS







Coastline Composite Cladding



Deeplas Co-Extruded PVC-UE Cladding System







GUARANTEES

White Deeplas building products are guaranteed for up to a maximum of 20-years.

White - for a period of 20-years from the date of original purchase, PVC-UE cellular profiles (series Deeplas®) shall not crack, swell or corrode;

Foiled - for a period of 10-years from the date of original purchase, the foil of PVC-UE cellular profiles (series Deeplas®) being exposed in climatological conditions corresponding to the UK and Ireland, will remain almost unchanged it being understood that the contrast corresponding to scale 4 on the grey scale according to ISO 105/A03 is not exceeded. A guarantee of 10-years for

foiled profile is available on request. Please visit the Deeplas website for further information. The aforementioned guarantees are only valid if the product has been handled and installed in accordance with the specifications detailed within the Technical Application Guidelines booklet.

Non-compliance of these recommendations invalidates any Deeplas warranty.



-98



FULL PRODUCT RANGE































Customer service

If you need any assistance, please call the Customer Services team on **0800 988 7307** or visit **deeplas.co.uk**